

# **Heath School**

**School Staff Spring 2019** 



Report created by Panorama Education



# **Summary**

Topic Description	Results	Compa	Comparison	
District Climate	<b>57%</b> •1 since last survey	50%	Brookline Public Schools	
Educating All Students	<b>73%</b> •6 since last survey	73%	Brookline Public Schools	
Feedback	<b>34%</b> ► 16 since last survey	30%	Brookline Public Schools	
Professional Learning	<b>53%</b> • 15 since last survey	38%	Brookline Public Schools	
School Climate	79%  11 since last survey	67%	Brookline Public Schools	
School Leadership	<b>72%</b> • 14 since last survey	54%	Brookline Public Schools	
Staff-Family Relationships	<b>82%</b> ▲9 since last survey	<b>72</b> %	Brookline Public Schools	



Staff-Leadership Relationships	<b>85%</b> • 14 since last survey	68%	Brookline Public Schools
Teaching Efficacy	65%  7 since last survey	63%	Brookline Public Schools

68 responses

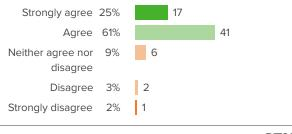


#### **District Climate**



How did people respond?

# Q.1: At work I have the opportunity to do what I do best every day.



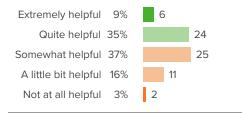
▼ 1 from last survey

Favorable: 87%

# Q.2: How helpful are district leaders in providing the support you need to do your job well?

**50%** 

District average:

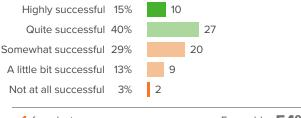


▲ 6 from last survey

Favorable: 44%

Brookline Public Schools

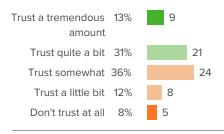
### Q.3: How successful are district leaders in communicating important information to staff?



▼1 from last survey

Favorable: **54%** 

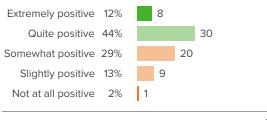
# Q.4: To what extent do you trust the district leaders to do what they say they will do?



▼ 10 from last survey

Favorable: 45%

### Q.5: Overall, how positive is the working environment in the district as a whole?



▲ 11 from last survey

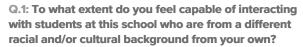
Favorable: 56%

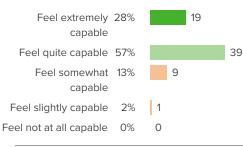


#### **Educating All Students**



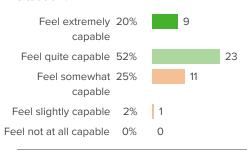
How did people respond?





▲ 2 from last survey Favorable: **85%** 

# Q.2: When an issue of diversity arises in your class, to what extent do you feel capable of addressing the situation?



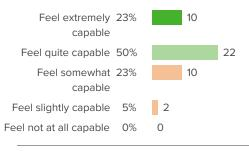
District average:

▲ 17 from last survey

Favorable: 73%

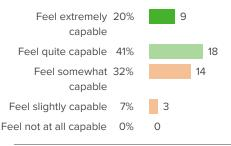
Brookline Public Schools

# Q.3: To what extent do you feel capable of incorporating material about people from different racial or cultural backgrounds into your curriculum?



▲1 from last survey Favorable: **73%** 

# Q.4: To what extent do you feel capable of having conversations about race with your students?



▲ 5 from last survey

Favorable: 61%

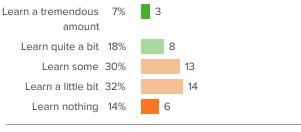


#### **Feedback**



How did people respond?

#### Q.1: How much do you learn from the teacher evaluation processes at your school?



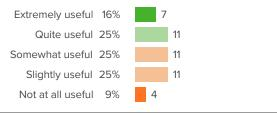
▲ 16 from last survey Favorable: 25%

#### Q.2: How useful do you find the feedback you receive on your teaching?

30%

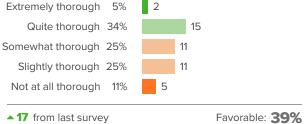
Brookline Public Schools

District average:



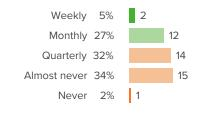
▲ 18 from last survey Favorable: 41%

#### Q.3: At your school, how thorough is the feedback you receive in covering all aspects of your role as a teacher?



▲ 17 from last survey

Q.4: How often do you receive (formal or informal) feedback on your teaching?



▲ 16 from last survey

Favorable: 32%



#### **Professional Learning**

Your average Change

53%

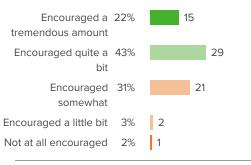
△ 15

68 responses since last survey

District average: **38%** Brookline Public Schools

How did people respond?

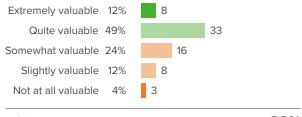
# Q.1: At this school, to what extent are your ideas and suggestions for improvement encouraged?



▲8 from last survey

Favorable: 65%

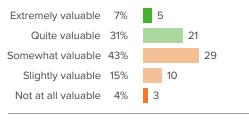
# Q.2: How valuable are the professional development opportunities that are organized by this school (or, for BHS teachers, department)?



**▲ 27** from last survey

Favorable: 60%

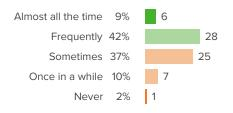
# Q.3: How valuable are the professional development opportunities that are organized by district staff?



▲ 9 from last survey

Favorable: 38%

# Q.4: How often do your professional development opportunities help you explore new ideas?

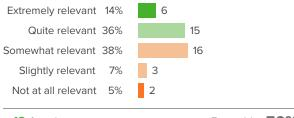


▲ 13 from last survey

Favorable: **51%** 



# Q.5: How relevant have your professional development opportunities been to the content that you teach?



▲ 16 from last survey

Favorable: **50%** 

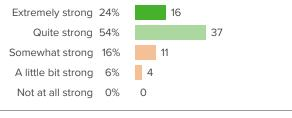


#### **School Climate**

District average: 67% Brookline Public Schools

How did people respond?

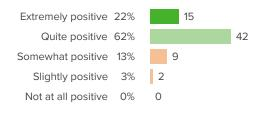
# Q.1: To what extent does this school have a strong sense of community?



▲ 7 from last survey

Favorable: 78%

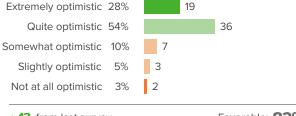
### Q.2: Overall, how positive is the working environment at this school?



▲ 13 from last survey

Favorable: 84%

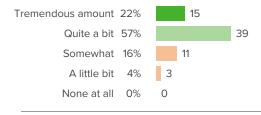
### Q.3: How optimistic are you that this school will continue to improve?



▲ 13 from last survey

Favorable: 82%

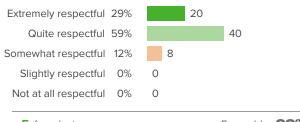
# Q.4: To what extent is there a culture of collaboration among educators in their school?



▲ 18 from last survey

Favorable: 79%

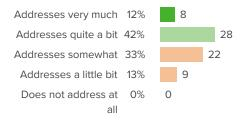
### Q.5: How respectful are the relationships between staff and students at this school?



▲ 5 from last survey

Favorable: **88%** 

### Q.6: How well does this school address matters related to students' socioeconomic status?

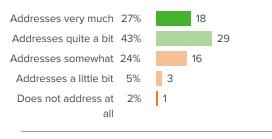


▲ 25 from last survey

Favorable: **54%** 



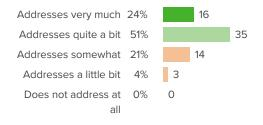
## Q.7: How well does this school address matters related to students' race/ethnicity?



▲ 20 from last survey

Favorable: 70%

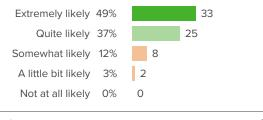
### Q.8: How well does this school address matters related to students' disabilities?



▲8 from last survey

Favorable: **75%** 

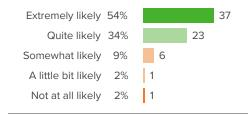
# Q.9: If a friend or colleague were looking for a school to send their children, how likely would you be to recommend this school to them?



▲ 6 from last survey

Favorable: 85%

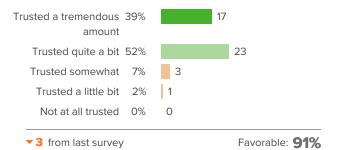
# Q.10: If a friend or colleague were looking for a teaching job, how likely would you be to recommend this school to them?



▲ 17 from last survey

Favorable: 88%

# Q.11: To what extent are teachers at this school trusted to teach in the way they think is best?





#### **School Leadership**

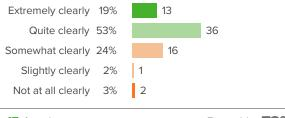
72% Change

72% 14
since last survey

District average: **54%** Brookline Public Schools

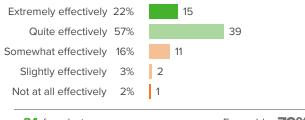
How did people respond?

# Q.1: How clearly do school leaders communicate and reinforce their goals for this school?



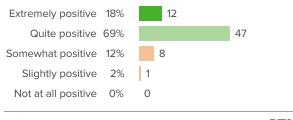
▲ 15 from last survey Favorable: 72%

# Q.2: How effectively do school leaders communicate important information to staff?



▲ 24 from last survey Favorable: **79%** 

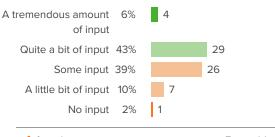
#### Q.3: How positive is the culture of this school?



▲ 17 from last survey

Favorable: **87%** 

# Q.4: When the school (or, for BHS teachers, department) makes important decisions, how much input do staff members have?



▼ 1 from last survey

Favorable: 49%



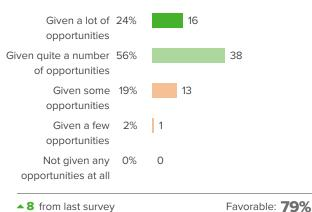
### **Staff-Family Relationships**



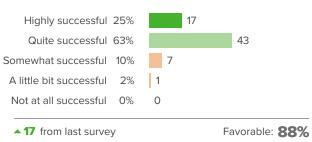
District average: **72%** Brookline Public Schools

How did people respond?

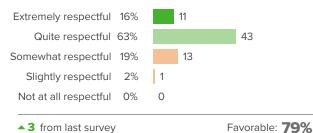
# Q.1: To what extent are parents/guardians given opportunities to be meaningfully involved at this school?



Q.2: How successful is this school in communicating with students' families?



Q.3: At this school, how respectful are the parents towards you?



Page 12 of 14 | This report was created on Friday, May 17, 2019



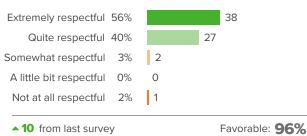
### **Staff-Leadership Relationships**



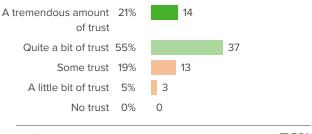
District average: **68%** Brookline Public Schools

How did people respond?

# Q.1: How respectful are this school's leaders towards you?

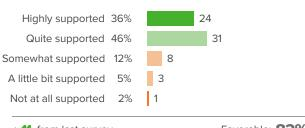


Q.2: How much trust exists between school leaders and staff?



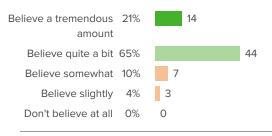
▲ 10 from last survey Favorable: **76%** 

## Q.3: To what extent do you feel supported by this school's leaders?



▲ 11 from last survey Favorable: 82%

# Q.4: To what extent do you believe this school's leaders will do what they say they will do?



▲ 25 from last survey Favorable: **85%** 

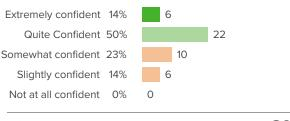


### **Teaching Efficacy**



How did people respond?

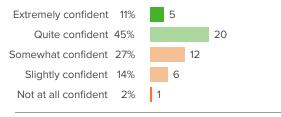
# Q.1: How confident are you that you can meet the learning needs of students with disabilities?



▼1 from last survey

Favorable: 64%

# Q.2: How confident are you that you can move through material at a pace that works well for each of your students?



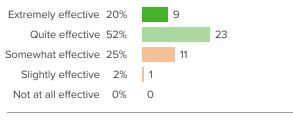
▲ 19 from last survey

District average:

Favorable: 57%

Brookline Public Schools

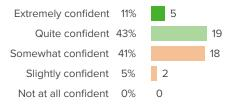
# Q.3: How effective do you think you are at managing particularly disruptive classes?



▲ 10 from last survey

Favorable: 73%

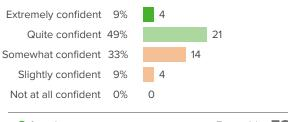
# Q.4: How confident are you that you can engage students who typically are not motivated?



▼1 from last survey

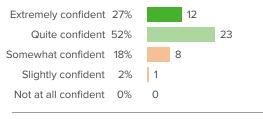
Favorable: 55%

# Q.5: How confident are you that you can meet the learning needs of students whose first language is not English?



▲ 6 from last survey Favorable: **58%** 

# Q.6: How confident are you that you can meet the learning needs of your most advanced students?



▲ 9 from last survey

Favorable: 80%